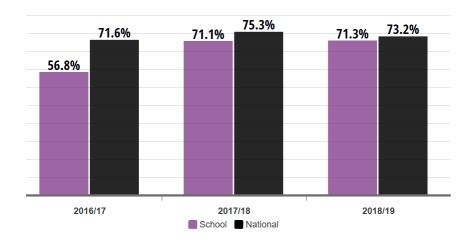


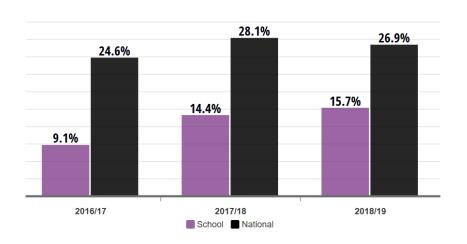
# Key Stage 2 Performance Data 2017-2019

### **Reading Outcomes 2017-2019**

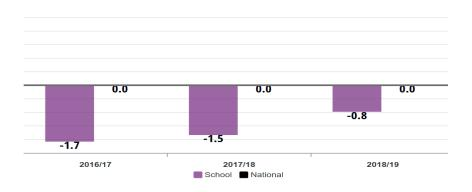
**Key Stage 2: Reading Expected Standard | Trend** 



**Key Stage 2: Reading High Standard | Trend** 

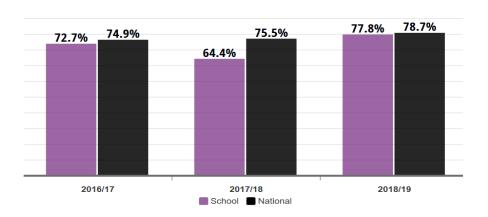


**Key Stage 2: Reading Progress | Trend** 

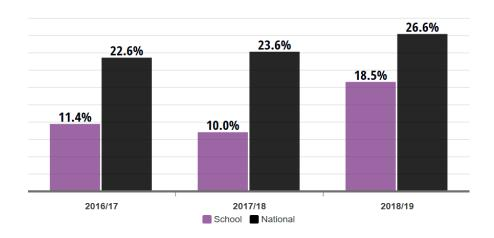


#### **Mathematics Outcomes 2017-2019**

**Key Stage 2: Maths Expected Standard | Trend** 

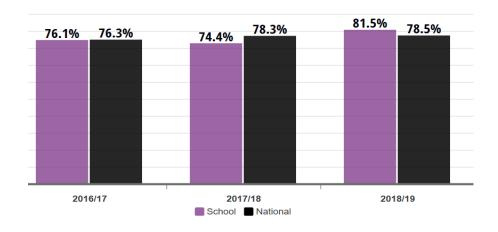


Key Stage 2: Maths High Standard | Trend

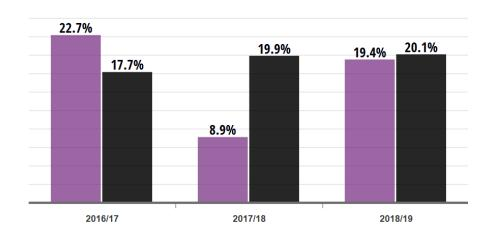


#### Writing Outcomes 2017-2019

**Key Stage 2: Writing Expected Standard | Trend** 



**Key Stage 2: Writing Greater Depth | Trend** 



2.7

0.9

0.0

0.0

0.0

0.0

2016/17

2017/18

2018/19

School

National

## Pupils who achieved expected standards in reading, writing and maths 2017-2019

Key Stage 2: RWM Expected Standard | Trend

